

THE DOSSIER

Gameweek 35

Mini-League: The Great and The Good

League Code: MLM0001

Managers: 18

League Rank: Top 0.5%



The Great and The Good - GW35

"Top of the Pile"	*
Highest overall points (p3)	W
DANIELS XI Harry Daniels	2,459
2. Биіҳиіц}иморәріsdn - Ben Crellin	2,406
3. Finncastle - Finn Sollie	2,398















The Great and The Good - GW35

"Bottom Feeders"	
Fewest overall points (p3)	
Concrete Boys Suvansh Singh	2,223
2. Sutherns Comfort - Mark Sutherns	2,235
3. Gunnstein Akselberg - Magnus Carlsen	2,243













1. LEADERBOARD

The Great and The Good Gameweek 35

Pos	Team (Link to FPL)	Manager	Rani	(Points (N	let)			Tra	nsfer P	oints	Hits	Captain I	Points		Squad		Tea	m Sin	milarity	
103	ream (Link to FFL)	Manager	Overall	+/-	Total	/w	Form*	#	Week	#	Week	Cost	Net	Total	# Week	#	Total	Value	#	To ML	#	To GOATs	#
• 1	DANIELS XI	Harry Daniels	264	-50	2,459	0	376	1	35	12	0	0	0	-48	Thaaland	4	642	£104.7m	1	72%	2	73%	3
• 2	<u>nbziqeqowufµjukjud</u>	Ben Crellin	3,848	-759	2,406	18	333	16	33	15	0	0	0	-24	P Haaland	4	594	£103.6m	3	62%	14	58%	14
• 3	<u>Finncastle</u>	Finn Sollie	5,564	-446	2,398	20	376	1	36	8	0	0	0	-44	P Haaland	4	644	£102.9m	8	64%	12	66%	9
• 4	Hello, we are a team	Joe Lepper	8,593	-2,077	2,387	24	352	7	31	16	0	0	0	-16	P Haaland	4	636	£102.7m	10	67%	9	65%	10
• 5	@FPLGeneral	Mark McGettigan	21,740	-1,172	2,363	32	371	3	36	8	0	0	0	-32	P Haaland	4	640	£103.0m	6	69%	6	70%	6
• 6	Clichy's Cleansheets	Fábio Borges	38,152	-478	2,346	38	367	4	37	6	0	0	0	-24	P Salah	20	614	£102.2m	15	68%	8	68%	7
• 7	Cucurella-ella-ella	Andy LTFPL	40,408	-407	2,344	38	365	5	37	6	0	0	0	-36	Thaaland	4	572	£102.5m	12	71%	5	74%	2
▲ 8	Cruyff74	Tom Freeman	41,416	4,971	2,343	39	349	11	41	3	0	0	0	-28	Thaaland	4	628	£101.6m	16	65%	11	65%	10
▼ 9	Badgers9	Tom Stephenson	47,209	-1,769	2,339	40	350	9	36	8	0	0	0	-28	P Haaland	4	582	£103.5m	4	72%	2	73%	3
• 10	Eriksen Hag	Pras United	64,740	-4,042	2,328	44	350	9	35	12	0	0	0	-40	Thaaland	4	590	£103.1m	5	75%	1	77%	1
• 11	Team Zophar	Utkarsh Dalmia	66,301	-4,099	2,327	44	340	13	35	12	0	0	0	-28	P Haaland	4	640	£103.0m	6	72%	2	73%	3
• 12	Skonto Rigga	Neale Rigg	77,668	-13,726	2,321	46	329	17	30	17	0	0	0	-28	Thaaland	4	634	£100.7m	17	67%	9	64%	12
• 13	Trigger Happy AFC	@FPL Matthew	147,462	-30,198	2,294	55	340	13	27	18	-1	0	-1	-20	P Haaland	4	630	£102.3m	14	69%	6	68%	7
• 14	BlackBox XV	Az Phillips	163,367	-4,406	2,289	57	345	12	36	8	0	0	0	-44	P Haaland	4	628	£104.1m	2	54%	16	52%	16
• 15	<u>GEOFFREY</u>	Geoff Dance	323,324	2,453	2,251	69	291	18	38	4	0	0	0	-48	Thaaland	4	604	£102.6m	11	50%	18	47%	18
• 16	Gunnstein Akselberg	Magnus Carlsen	362,050	29,958	2,243	72	336	15	43	1	-1	0	-1	-16	Thaaland	4	485	£100.5m	18	51%	17	52%	16
• 17	Sutherns Comfort	Mark Sutherns	410,565	26,178	2,235	75	351	8	42	2	0	0	0	-36	Thaaland	4	622	£102.5m	12	63%	13	64%	12
• 18	Concrete Boys	Suvansh Singh	485,086	1,479	2,223	79	357	6	38	4	0	0	0	-40	P Haaland	4	580	£102.9m	8	58%	15	57%	15

^{*} Form is the last five gameweeks as per the "On a Hot Streak" award

Your Mini-League vs. the World

The average score of your mini-league vs. the FPL universe. This chart shows your mini-league's **median rank** (left axis) and **average points** (right axis) by **Gameweek** (horizontal axis).



Score per Gameweek: How do you match up?

The best, worst and average score in your mini-league for each Gameweek to match your scores up against.

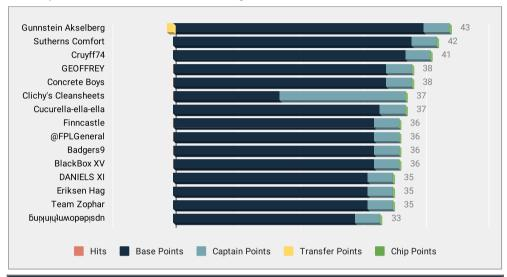


2. GW35: THE REVIEW

The Great and The Good Gameweek 35

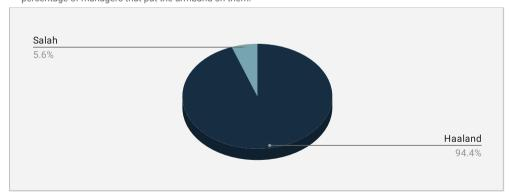
Top 15 Teams this Week - Breakdown

This chart shows the top teams this Gameweek sorted by **net points** (which are shown as a number at the end of the bar). We show contibutions to the net from manager actions!



GW35: Most Captained in your Mini League

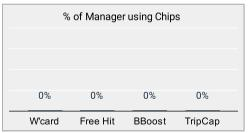
We show the top five most captained players in your mini-league (or as many as were picked), shown as a percentage of managers that put the armband on them.

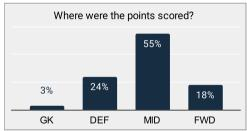


Gameweek 35		
Manager of the Week	Magnus Carlsen	43 pts
Biggest Riser	Tom Freeman	1 rank
Biggest Faller	Tom Stephenson	-1 rank
Most Captained	Haaland	94%
Most Transferred In	🃅 Mitoma	6%
Most Transferred Out	Martinelli	6%
Average Captain Score as % of Score	_	14%
Mini League Average Points vs. FPL		-3
Mini League Median Gameweek Rank		6,672,833

'Balls of Steel' shows who picked the **best differential captain** this GW... get a look at those clangers!

	Manager	Team	Captain	Points (% picked by)
8	Fábio Borges	Clichy's Cleansheets	Salah	20 pts (6%)







3. POINTS HQ

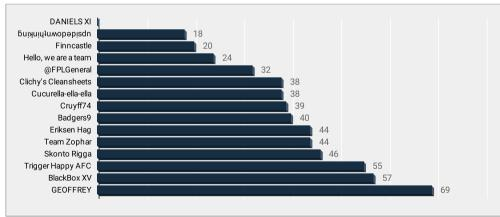
The Great and The Good: GW 35 Gameweek 35

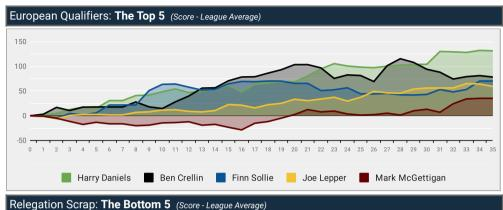
Manager of the Month (MotM)								
	Manager Name	Pts / GW	Start Rank	End Rank	Climb			
August	Fábio Borges	71.8	-	1	-			
September	Harry Daniels	63.0	7	1	+6			
October	Finn Sollie	67.5	3	3	-			
November	Ben Crellin	66.0	1	1	-			
December	Harry Daniels	79.5	3	3	-			
January	Mark McGettigan	77.7	13	7	+6			
February	Mark Sutherns	87.8	18	18	-			
March	Ben Crellin	79.3	2	1	+1			
April	Mark McGettigan	89.2	8	5	+3			
May	Magnus Carlsen	43.0	16	16	-			
Mad Month Award	Mark McGettigan	89.2	Points per G	per Gameweek				

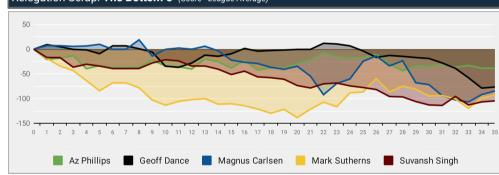
Points Per Week - Points divided by GWs in the month - our metric for assessing MotM.

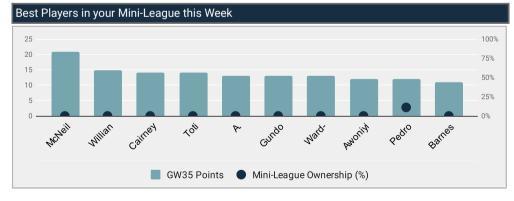
Points per Week Required to Win the Title

See how many points you need to gain per week on the current champ to lift the title. Anything upwards of 10 is a big ask so don't commit any more to the pot! We show the Top 15 contenders in the league.









4. TRANSFER ROUNDUP

The Great and The Good Gameweek 35

Sack the Director - Best and Worst Transfers this week

Gameweek 35

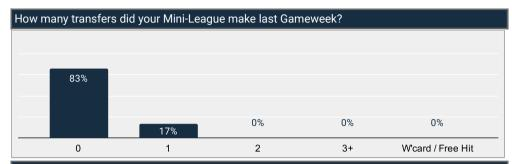
Sack the Director shows the Managers who made the **best** (Wheeler Dealer) and **worst** (Rogue Trader) transfers this week. We also show 2nd and 3rd place. It is net of Hits and Chips don't count!

WHEELER DEALER						
Manager:	Az Phillips					
Club:	BlackBox XV					
Az Phillips's best deal:						
	<u>IN</u>					
NEW	Isak					
	Newcastle					
4	£7.0m					
POINTS SCORED:	2					
	<u>OUT</u>					
LIV	Diogo Jota					
	Liverpool					
	£8.6m					
POINTS FOREGONE:	2					
NET RESULT (TRANSFER 1):	0					
NET RESULT (TRANSFER 2):	0					
NET RESULT (TRANSFER 3+):	0					
POINTS HITS:	0					
TOTAL RESULT:	0					

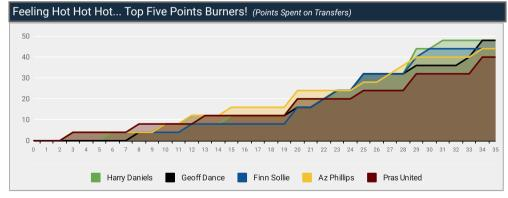
ROGUE TRADER								
Manager:	@FPL Matthew							
Club:	Trigger Happy AFC							
@FPL Matthew's worst deal:								
	<u>IN</u>							
MCI N	Ederson							
	Man City							
	£5.4m							
POINTS SCORED:	2							
411111	<u>OUT</u>							
BRE	Raya							
	Brentford							
41111	£4.8m							
POINTS SCORED:	3							
NET RESULT (TRANSFER 1):	-1							
NET RESULT (TRANSFER 2):	0							
NET RESULT (TRANSFER 3+):	0							
POINTS HITS:	0							
TOTAL RESULT:	-1							

No. 2:	@FPL Matthew
POINTS FROM TRANSFERS:	-1
POINTS HITS:	0
TOTAL RESULT:	-1
No. 3:	Magnus Carlsen
No. 3: POINTS FROM TRANSFERS:	Magnus Carlsen -1
1101.01	

No. 2:	Magnus Carlsen
POINTS FROM TRANSFERS:	-1
POINTS HITS:	0
TOTAL RESULT:	-1
No. 3:	Az Phillips
POINTS FROM TRANSFERS:	0
POINTS HITS:	0
TOTAL RESULT:	0







5. CAPTAIN'S CORNER

The Great and The Good Gameweek 35

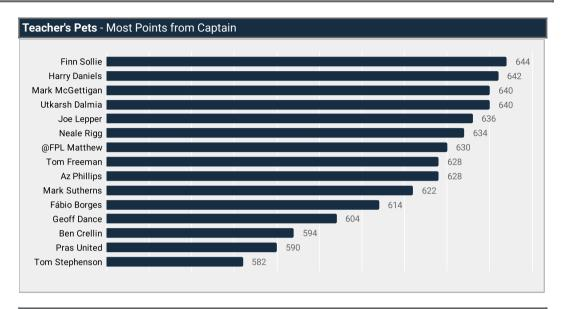
Most Captained in your Le	eague since GW1			
Player	Captained (ML)	Percent	Avg. Pts*	Most Picked By:
Haaland	328 times	53.6%	18.8	Mark McGettigan
Salah	138 times	22.5%	14.3	Fábio Borges
Rashford	29 times	4.7%	39.0	Ben Crellin
Saka	22 times	3.6%	18.0	Magnus Carlsen
Kane	21 times	3.4%	12.0	Magnus Carlsen
Mitrovic	17 times	2.8%	10.3	Harry Daniels
Toney	16 times	2.6%	23.3	Fábio Borges
De Bruyne	8 times	1.3%	15.0	Az Phillips
Mac Allister	7 times	1.1%	18.9	Az Phillips
Son	6 times	1.0%	6.7	Magnus Carlsen

^{*}Average points when captained in mini-league

Team Spirit - Most Points excluding Captaincy

Alternative leaderboard showing the managers in your league who have amassed the most points from their first XIs only. The extra points gained from Captaincy and Bench Boost are removed.


Pos	Team	Manager	Raca Painte	Base Points Captain Points		Total Points
PUS	i caiii	Manager	Dase Fullis	Total	% Score	Iotal Politis
1	DANIELS XI	Harry Daniels	2117	642	26	2459
2	upsidedownłhinking	Ben Crellin	2085	594	25	2406
3	Finncastle	Finn Sollie	2053	644	27	2398
4	Hello, we are a team	Joe Lepper	2044	636	27	2387
5	Cucurella-ella-ella	Andy LTFPL	2032	572	24	2344
6	@FPLGeneral	Mark McGettigan	2028	640	27	2363
7	Badgers9	Tom Stephenson	2027	582	25	2339
8	Cruyff74	Tom Freeman	2019	628	27	2343
9	Eriksen Hag	Pras United	2018	590	25	2328
10	Clichy's Cleansheets	Fábio Borges	2010	614	26	2346
11	Team Zophar	Utkarsh Dalmia	1998	640	28	2327
12	Skonto Rigga	Neale Rigg	1981	634	27	2321
13	Gunnstein Akselberg	Magnus Carlsen	1981	485	22	2243
14	BlackBox XV	Az Phillips	1963	628	27	2289
15	Trigger Happy AFC	@FPL Matthew	1954	630	27	2294




Balls of Steel - Differential Captainers

Balls of Cotton Wool - Template Captainers

These charts shows how ballsy a manager's captain picks are. A lower % means their Captain is rarely picked by others





6. ROGUES GALLERY


The Great and The Good Gameweek 35

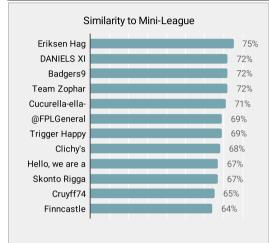
Your Mini-League's Template Team


Gameweek 35

These are your league's most popular picks. The graphic shows which players featured in this week's average **starting XI** - expect the Dullards to own many of them!



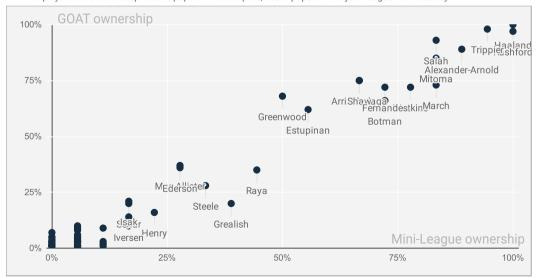






Differential Corner - Ideas to gain on your rivals...

The player ownership % in your league (x-axis) vs. player ownership % of the GOATs (top 100 managers of all-time). The players towards the top left are popular with the pros. but unpopular with your league... time to buy?



7. THE CROUPIER

The Great and The Good: GW 35 Gameweek 35

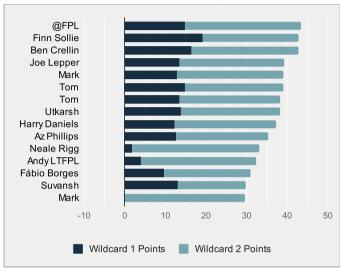
Chip Kings - Mini-League High Rollers

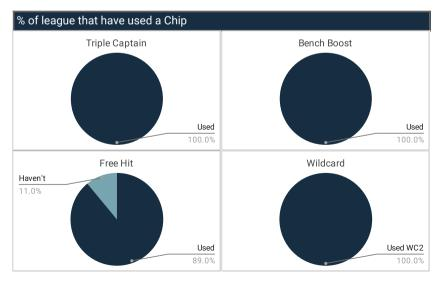
This table shows when chips have been played, as well as how many points they added to the team. Free Hit success is calculated as points gained above the FPL average for the Free Hit Gameweek. Wildcard success is calculated in the same way but averaged over a five Gameweek period.

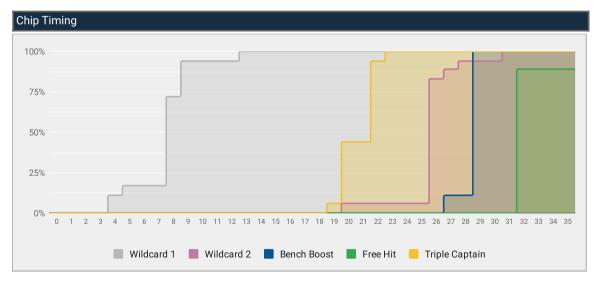
Pos	Team	Manager	Chips	Chip	WC 1	<u></u>	WC 2	<u></u>	TCap	Ŷ	Free Hit	3	BBoost	<u></u>
			Used	Points	GW	pts	GW	pts	GW	pts	GW	pts	GW	pts
1	Skonto Rigga	Neale Rigg	5	121	13	2	26	31	22	20	32	35	29	33
2	DANIELS XI	Harry Daniels	5	116	9	12	26	25	22	20	32	28	29	31
3	Concrete Boys	Suvansh Singh	5	114	8	13	26	17	22	20	32	47	29	17
4	Trigger Happy AFC	@FPL Matthew	5	112	8	15	26	29	23	10	32	29	29	30
5	@FPLGeneral	Mark McGettigan	5	112	8	13	26	26	20	8	32	46	29	19
6	Clichy's Cleansheets	Fábio Borges	5	107	9	10	26	21	20	8	32	35	27	33
7	Eriksen Hag	Pras United	5	107	9	6	26	23	22	20	32	33	29	25
8	Cucurella-ella-ella	Andy LTFPL	5	105	9	4	26	28	20	8	32	35	29	30
9	Hello, we are a team	Joe Lepper	5	105	8	13	27	26	20	8	32	29	29	29
10	Cruyff74	Tom Freeman	5	105	8	15	26	24	22	20	32	26	29	20
11	Team Zophar	Utkarsh Dalmia	5	103	8	14	26	24	22	20	32	26	29	19
12	Finncastle	Finn Sollie	5	102	8	19	26	24	20	8	32	24	29	27
13	BlackBox XV	Az Phillips	5	100	5	13	31	23	22	20	32	23	29	22
14	Badgers9	Tom Stephenson	5	99	8	13	26	25	20	8	32	28	29	25
15	Sutherns Comfort	Mark Sutherns	5	97	4	0	28	30	22	20	32	22	29	26

Wildcard Maestros

Average points gained vs FPL average for the five Gameweeks after playing the Wildcard. Excludes points from TC and FH. Sorted by combined total.







8. CLUB FINANCES

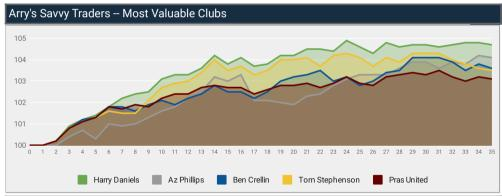
The Great and The Good Gameweek 35

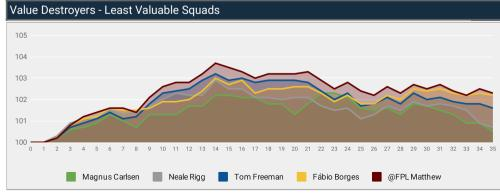
Galacticos -- Most Valuable Starting XIs in the League

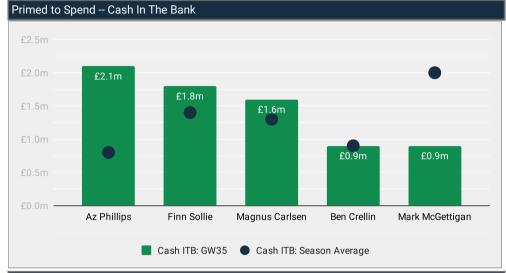
Shows analysis around the most valuable starting XIs in your mini-league, with added information about how much budget is allocated towards the heavy hitters.

	Club	First XI Value	Talisman	Skew*	Top 5 Value
1	DANIELS XI	£84.6m	Talah Salah	59%	£50.1m
2	Eriksen Hag	£84.6m	Talah Salah	59%	£50.1m
3	Team Zophar	£84.6m	Salah Salah	59%	£50.1m
4	@FPLGeneral	£84.0m	Salah Salah	60%	£50.1m
5	Badgers9	£83.7m	Salah Salah	60%	£50.1m
6	Cucurella-ella	£83.6m	Salah Salah	60%	£50.0m
7	Clichy's Cleansheets	£83.3m	Talah Salah	60%	£50.1m

^{*} Skew is the budget % allocated to five most expensive players, as a % of Starting XI value







Strength in Depth - Points on Bench (season)

Who's benched the most points? A strong bench can often be invaluable, but you don't want to leave too many double-figure hauls sitting on the pine!

	Club	Manager	Bench Value	Hauls Benched	Bench Points
1	upsidedown{hinking	Ben Crellin	£21.3m	3	323
2	Clichy's Cleansheets	Fábio Borges	£18.6m	7	319
3	GEOFFREY	Geoff Dance	£21.3m	4	317
4	Cruyff74	Tom Freeman	£17.6m	5	307
5	Team Zophar	Utkarsh Dalmia	£17.5m	3	302
6	DANIELS XI	Harry Daniels	£19.9m	3	297
7	BlackBox XV	Az Phillips	£21.8m	9	291

Top FPL Price Risers 2022/23

3 5 Trippier Haaland Martinelli Rashford Mitoma Man Utd Brighton Newcastle Man City Arsenal +£1.1m +£0.9m +£0.7m +£0.7m +£0.6m













6

Schar

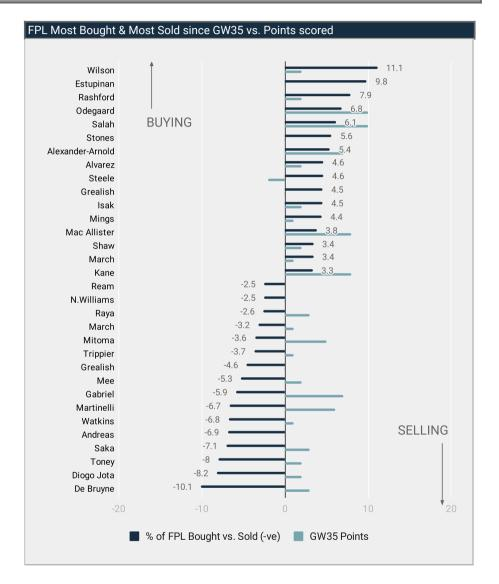
Newcastle

+£0.6m

9. TRANSFER TICKER: GW35

The Great and The Good Gameweek 35

No	Manager	Net	Position	Bought				Sold		
140.		Points		pla		_	ayer			
1	Az Phillips	0	FWD		Isak	2	T	Diogo Jota	2	
2	@FPL Matthew	-1	GK	7	Ederson	2		Raya	3	
3	Magnus Carlsen	-1	MID		Mitoma	5	APS	Martinelli	6	



10. WHO SHOULD BE TOP?

The Gre	e Great and The Good - THE (UN)LUCKY LEADERBOARD Gameweek 35																				
Pos	Team (Link to FPL)	Manager		Points			Go	als			Assi	ists		Bonus	Clean Sheets	Double-D	igit Hauls		What	If?	
103	ream (Link to FFL)	Manager	Projected	+/-	Actual	Total	#	Expected	J #	Total	#	Expected	#	Total	Total	First XI	Benched	GW1 Pts	# (GW17 Pts	s #
1	Badgers9	Tom Stephenson	2,302	37	2,339	127	4	119	4	79	13	61	6	257	56	74	2	1,628	9	1,073	2
2	DANIELS XI	Harry Daniels	2,295	164	2,459	127	4	111	14	93	1	60	7	271	59	79	3	1,821	1	1,048	5
3	<u>Finncastle</u>	Finn Sollie	2,292	106	2,398	135	1	126	1	81	8	58	14	266	54	73	3	1,632	7	963	11
4	Cucurella-ella-ella	Andy LTFPL	2,289	55	2,344	125	6	116	5	79	13	58	13	264	58	71	3	1,576	14	1,073	2
5	Eriksen Hag	Pras United	2,288	40	2,328	119	12	115	7	81	8	60	8	246	62	68	4	1,666	4	980	10
6	Team Zophar	Utkarsh Dalmia	2,284	43	2,327	118	13	116	6	84	5	63	1	241	55	70	3	1,628	9	940	15
7	nbajqeqowufujukju <u>d</u>	Ben Crellin	2,284	123	2,406	128	2	121	2	86	3	57	16	265	61	70	3	1,512	16	1,088	1
8	Clichy's Cleansheets	Fábio Borges	2,279	67	2,346	121	9	111	16	86	3	58	15	249	56	75	7	1,614	11	1,037	6
9	Cruyff74	Tom Freeman	2,279	64	2,343	123	8	120	3	76	15	59	11	255	58	69	5	1,528	15	1,015	8
10	Trigger Happy AFC	@FPL Matthew	2,270	24	2,294	117	15	115	8	81	8	62	3	241	52	67	1	1,586	13	940	15
11	@FPLGeneral	Mark McGettigan	2,260	104	2,363	121	9	111	15	83	6	62	4	245	60	70	4	1,632	7	1,072	4
12	Hello, we are a team	Joe Lepper	2,257	130	2,387	128	2	113	11	81	8	61	5	260	56	72	3	1,726	3	953	12
13	<u>GEOFFREY</u>	Geoff Dance	2,257	-6	2,251	115	16	115	9	76	15	59	10	251	56	64	4	1,637	5	866	17
14	Skonto Rigga	Neale Rigg	2,253	68	2,321	114	17	106	18	89	2	62	2	241	56	63	2	1,637	5	1,018	7
15	Sutherns Comfort	Mark Sutherns	2,239	-4	2,235	111	18	113	12	73	17	59	12	236	57	63	5	1,592	12	943	14
16	Concrete Boys	Suvansh Singh	2,237	-14	2,223	121	9	112	13	72	18	56	17	226	51	64	4	1,454	17	987	9
17	BlackBox XV	Az Phillips	2,235	54	2,289	118	13	109	17	82	7	59	9	239	57	67	9	1,398	18	822	18
18	Gunnstein Akselberg	Magnus Carlsen	2,179	64	2,243	124	7	114	10	81	8	54	18	230	58	62	2	1,750	2	952	13

The Culprits					
Player	Gameweek	Opposition	Projected	Points	+/-
De Bruyne	34	FUL (A), WHU (H)	10.63	0	10.63
Casemiro	22	CRY (H), LEE (H)	7.94	-1	8.94
Cancelo	15	FUL (H)	5.42	-2	7.42
Sterling	19	MCI (H), FUL (A)	8.4	1	7.4
Ederson	34	FUL (A), WHU (H)	8.36	1	7.36
Darwin	2	CRY (H)	5.13	-2	7.13
Laporte	34	FUL (A), WHU (H)	6.93	0	6.93
Rodrigo	22	NFO (A), MUN (A)	6.9	0	6.9
Pope	24	LIV (H)	3.78	-3	6.78



11. SCOUT REPORT

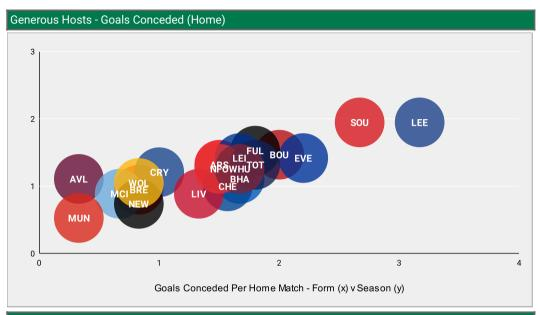
Key Team & Player Stats Gameweek 35

Goals Imminent - Underp	erforming Pla	yers Last Six	Gamewe	eks		
Player	Goals	хG	+/-	Status*	Ability**	Next Match
Maddison	1	3.86	2.86	100%	0.79	LIV (H)
Havertz	0	2.36	2.36	100%	1.57	NFO (H)
Willock	1	3.12	2.12	100%	2.38	LEE (A)
Antony	1	2.80	1.80	100%	1.42	WOL (H)
Vardy	2	3.76	1.76	100%	2.13	LIV (H)
March	0	1.67	1.67	100%	1.17	ARS (A)
Mitoma	1	2.62	1.62	100%	0.84	ARS (A)
Buendia	0	1.59	1.59	100%	1.22	TOT (H)
Botman	0	1.47	1.47	100%	-	LEE (A)
Calvert-Lewin	1	2.44	1.44	100%	2.73	MCI (H)

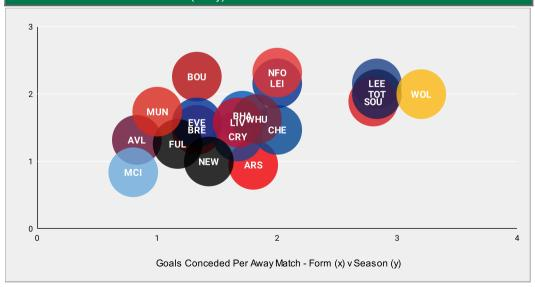
Fantasy Player Stats

Fantasy stats for the best performing players, including double-digit hauls and the number of matches in which they were awarded Bonus Points.

Pos	Player	Hauls	Bon	us	Points	Total Points	
103	riayei	riauis	Matches	Total	Start	Match	Total Follits
1	Haaland	11	16	39	8.2	8.1	259
2	Kane	6	19	42	6.7	6.7	233
3	Salah	9	10	23	6.4	6.2	217
4	Odegaard	9	12	30	6	6	205
5	Martinelli	6	8	18	5.8	5.6	197
6	Rashford	8	9	21	6.1	5.9	196
7	Saka	4	10	19	5.6	5.5	192
8	Toney	5	14	35	5.5	5.5	182
9	De Bruyne	6	12	26	6.6	6	181
10	Trippier	4	15	34	5.2	5.2	178
11	Watkins	3	10	22	4.9	4.8	162
12	Alisson	3	5	13	4.3	4.3	151
13	Raya	3	9	20	4.3	4.3	149
14	Fernandes	5	8	20	4.5	4.5	149







^{*} Status = Chance of playing the next round
** Finishing Ability = The xG required to score one Goal (lower is better). Includes data since the start of 2022/23.